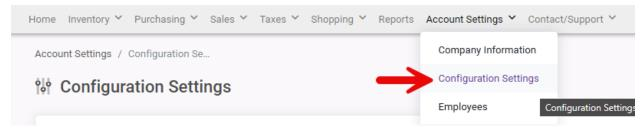


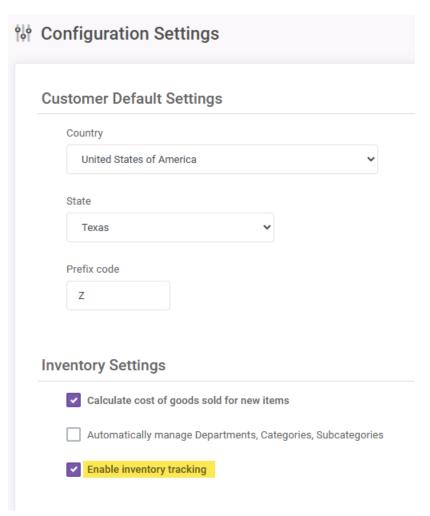
Inventory Setup Tutorial

***IMPORTANT: Make sure you complete your inventory reset during off hours when the store is closed so customer so customers do not buy items during the process, which would cause a discrepancy between the inventory entered and the inventory on hand.

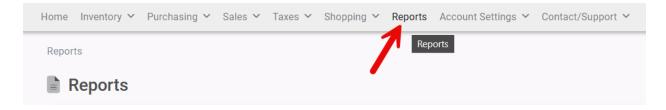
1. Start on the OrderDog Portal. Hover over "Account Settings" and select "Configuration Settings".



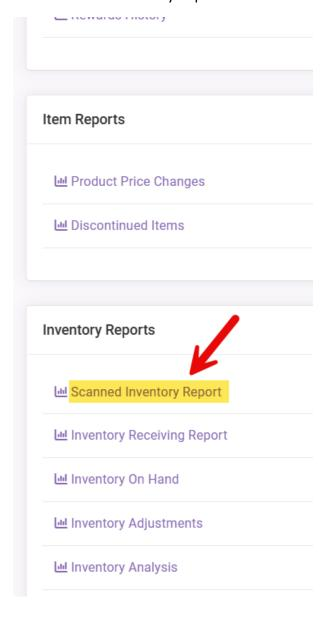
2. If this is your first time tracking inventory, turn the inventory tracking option on. Scroll down and press "Save Changes".



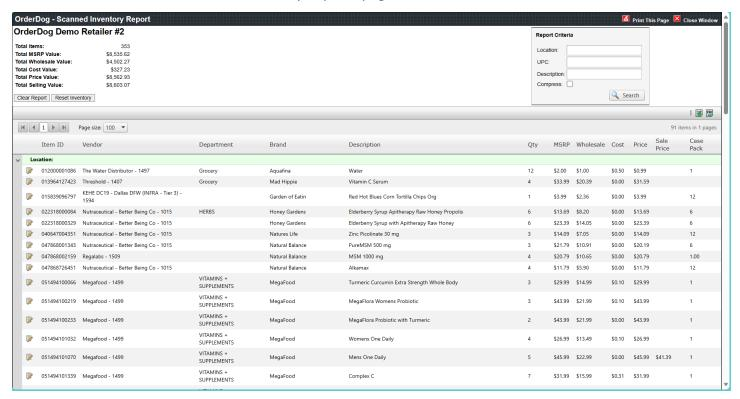
3. Next, we'll make our way over to "Reports".



4. Scroll down and select "Scanned Inventory Report".



This is the "Scanned Inventory Report" page.



5. Click "Clear Report". Confirm you want to clear your current scanned inventory and type "YES" into the text box. Then click "Clear Scanned Inventory".

OrderDog - Scanned Inventory Report nventory Report OrderDog Demo Retailer #2 Are you sure you want to clear the Scanned Inventory? Confirm by entering "YES" and clicking the Button: Total Items: 353 Enter YES here: YES Clear Scanned Inventory Total MSRP Value: \$8,535.62 Total Wholesale Value: \$4,502.27 Cancel Total Cost Value \$327.23 Total Price Val \$8,562.93 Total Selling \$8,603.07

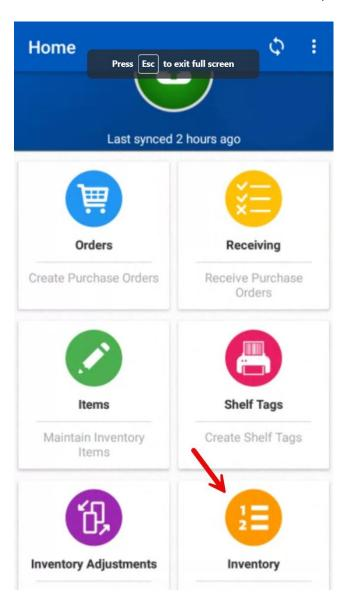
Clear Report

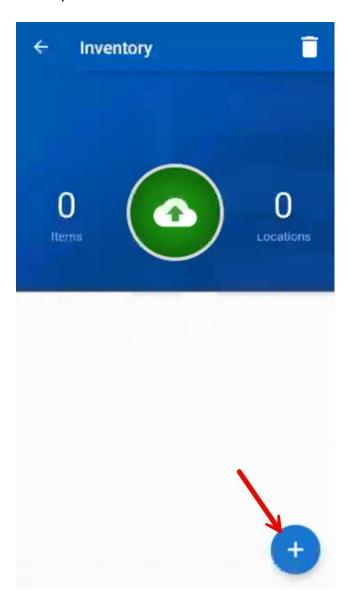
Reset Inventory

The "Scanned Inventory Report" page is now clear. Grab your mobile scanner to scan your current inventory.



6. On the mobile scanner home screen, tap "Inventory". Select "+".



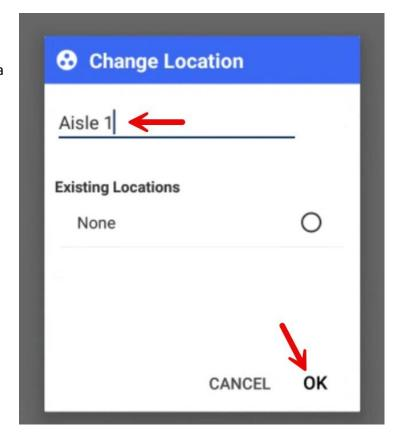


7. Select the Location Grouping icon on the top right.

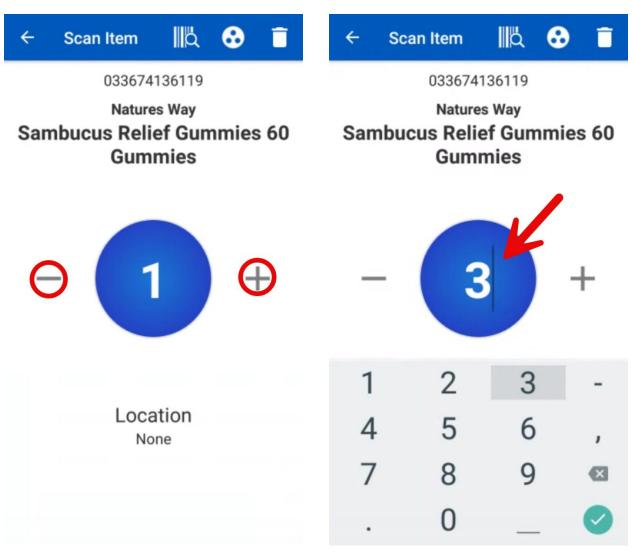


Ready To Scan

8. Tap "New Location" to enter a group name. One way you may want to group the items is by aisle. Tap "OK".

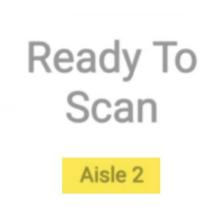


- 9. Scan an item you want to be included in this group. Enter the quantity you have on hand. There are two ways to update the quantity:
 - a. Select the "+" or "-" buttons.
 - b. Tap the blue oval and type in the quantity.

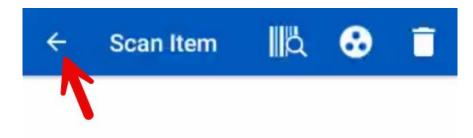


10. When you have the quantity updated to match your current inventory, scan the next item. Enter the on-hand inventory quantity just like previously shown. Do so for the rest of the items in the Location Group you are sorting by.

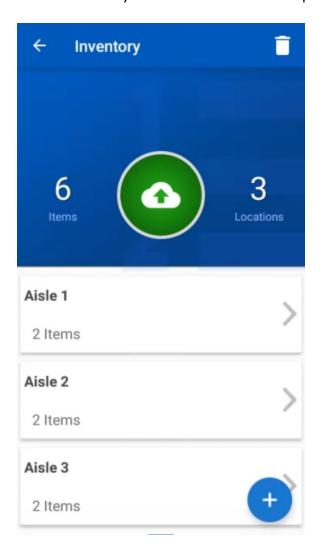
11. To create another inventory group, simply tap the Location Grouping icon and make another group, just like before. Note how it displays the updated group that will apply to the items you scan.

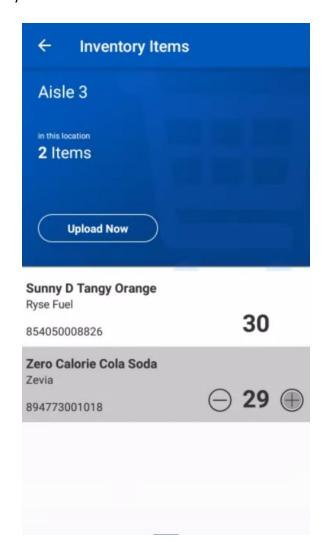


12. Continue this process until all inventory has been scanned in and quantity entered. When you have completed taking inventory, select the back arrow.

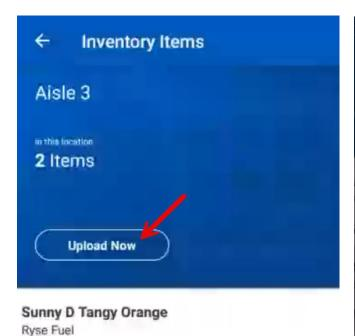


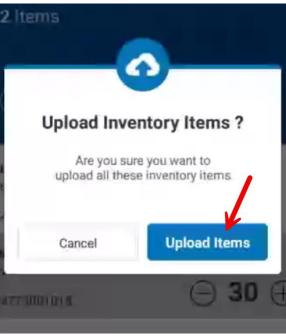
13. On the inventory summary screen, you can review what you entered and make any edits necessary. You can correct the item quantity from here if needed.





14. If you want to upload a single location group, tap "Upload Now", then "Upload Order".

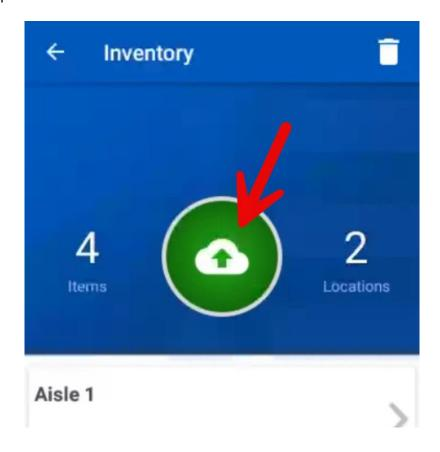




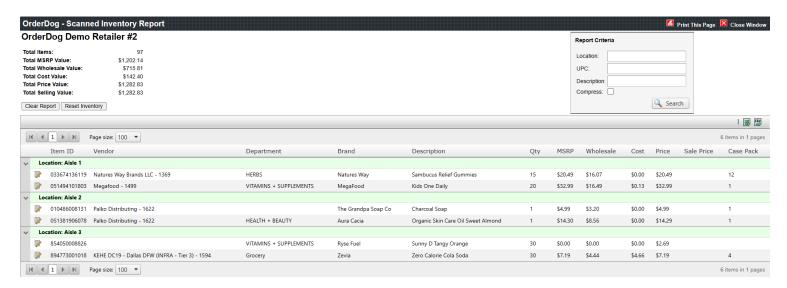
15. Select the back arrow to return to the inventory summary screen.



16. When everything looks good, tap the green upload button to send the inventory records to the portal.



17. Now return to the OrderDog portal and navigate back to the "Scanned Inventory Report" page. Refresh the page to populate the page with the updated inventory sent from the scanner.



18. Now select "Reset Inventory". This will reset the database with the inventory we entered and sent from the scanner. Check the "Reset all items" box. Confirm by typing "ResetAll" in the Confirmation Text box and clicking "Confirm".

OrderDog - Scanned Inventory Rep OrderDog Demo Retailer #2

Total Items: 97
Total MSRP Value: \$1,202.14
Total Wholesale Value: \$715.81
Total Cost Value: \$142.40
Total Price Value: \$1,282.83
Total Selling Value: \$1,282.83

OrderDog - Inventory Reset Are you sure you want to reset your inventory on hand amounts?

If you wish to continue please enter the Date AND Time (CST) that you completed scanning all of your inventory, and type the word **Reset** in the box below and click on the confirm button.

Print This Page

Reset all items?

Scan Completion Date & Time 12/7/2023 9:42 AM (CST)

Confirmation Text Confirm

Reset all items?

Scan Completion Date & Time 12/7/2023 9:42 AM (CST)

Confirmation Text

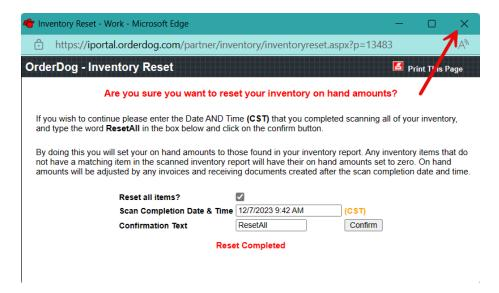
ResetAll

Confirm

***NOTE: Reset All (recommended when completing inventory at one time) – This action will take all of the values from the scanned inventory report and apply them to your inventory records. Any items in your inventory that are not on the scanner inventory report will be set to zero on hand.

Reset (recommended when completing inventory over the course of several days during store operating hours) – This action will only apply your scanned item counts to those item records. All other inventory records will remain with their current on hand values.

19. Exit out of the pop up window. You are now able to view your current on hand inventory.



OrderDog - Scanned Inventory Report								፭ p	rint This Page	
OrderDog Demo Retailer #2					Б	eport Criteria				
Total Items: 97 Total MSRP Value: \$1,202.14 Total Wholesale Value: \$715.81 Total Cost Value: \$142.40 Total Price Value: \$1,282.83 Total Selling Value: \$1,282.83 Clear Report Reset Inventory					L (.ocation: UPC: Description: Compress:		Searce	h	
										l 👺 👺
H										6 items in 1 pages
Item ID Vendor	Department	Brand	Description	Qty	MSRP	Wholesale	Cost	Price	Sale Price	Case Pack
✓ Location: Aisle 1										
033674136119 Natures Way Brands LLC - 1369	HERBS	Natures Way	Sambucus Relief Gummies	15	\$20.49	\$16.07	\$0.00	\$20.49		12
🧼 051494101803 Megafood - 1499	VITAMINS + SUPPLEMENTS	MegaFood	Kids One Daily	20	\$32.99	\$16.49	\$0.13	\$32.99		1
∨ Location: Aisle 2										
© 010486008131 Palko Distributing - 1622		The Grandpa Soap Co	Charcoal Soap	1	\$4.99	\$3.20	\$0.00	\$4.99		1
	HEALTH + BEAUTY	Aura Cacia	Organic Skin Care Oil Sweet Almond	1	\$14.30	\$8.56	\$0.00	\$14.29		1
✓ Location: Aisle 3										
854050008826	VITAMINS + SUPPLEMENTS	Ryse Fuel	Sunny D Tangy Orange	30	\$0.00	\$0.00	\$0.00	\$2.69		
894773001018 KEHE DC19 - Dallas DFW (INFRA - Tier 3) - 1594	Grocery	Zevia	Zero Calorie Cola Soda	30	\$7.19	\$4.44	\$4.66	\$7.19		4
										6 items in 1 pages

YOU'RE DONE!

If you have any questions or concerns regarding this tutorial, or any other inquiries, please feel free to contact us at:

Email: support@orderdog.com

Call: 1-866-673-3736

Our hours: 8 AM – 6 PM CST

Monday – Friday

After Hours Support Available

Visit our website for more tutorials and resources:

https://orderdog-inc.kayako.com/

